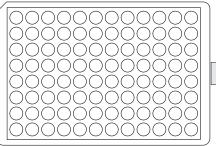
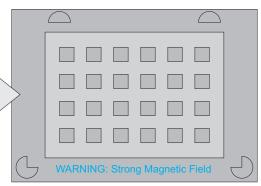


Magnetic Separator - 96 Well Plate 472236

Gather Components



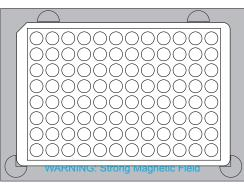
96-Well Plate Each well containing a suspension of magnetic particles.



Magnetic Separator

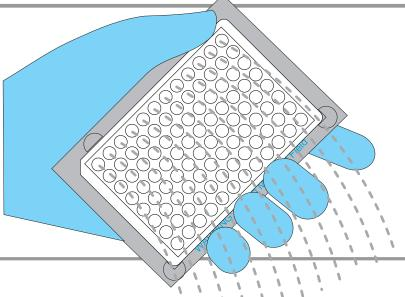
1. Placement

Place the 96-Well Plate on to the Magnetic Separator.



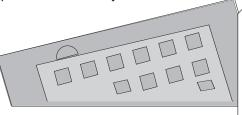
2. Empty the 96-Well Plate

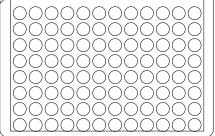
While firmly holding the 96-Well Plate against the Magnetic Separator, invert over a sink to discard the liquid. The magnetic particles will be retained in the 96-Well Plate.



3. Remove the 96-Well Plate

The magnetic particles retained in the plate are now ready for further use.





Gold Standard Diagnostics 795 Horsham Road Horsham, PA 19044 WEB: www.abraxiskits.com

Date this Flow Chart is effective: 05/17/2024